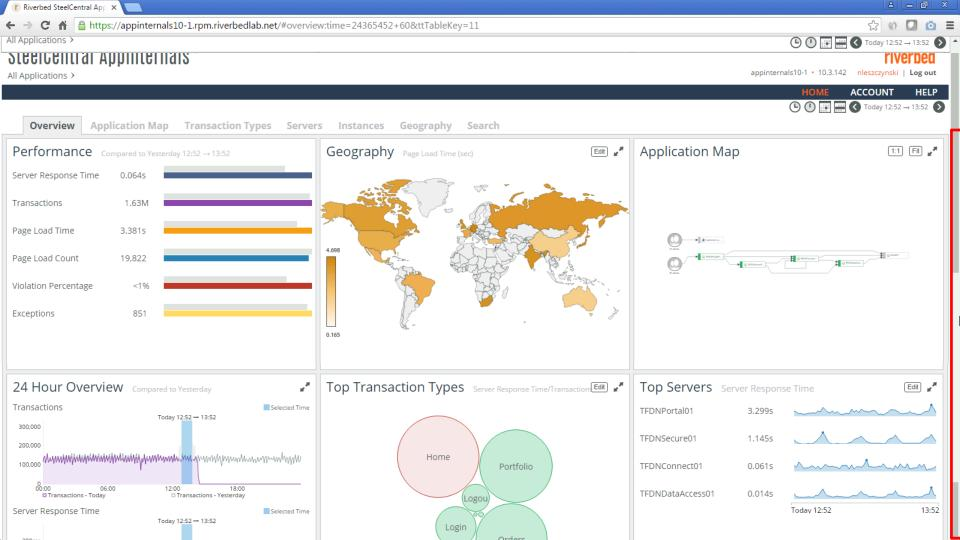
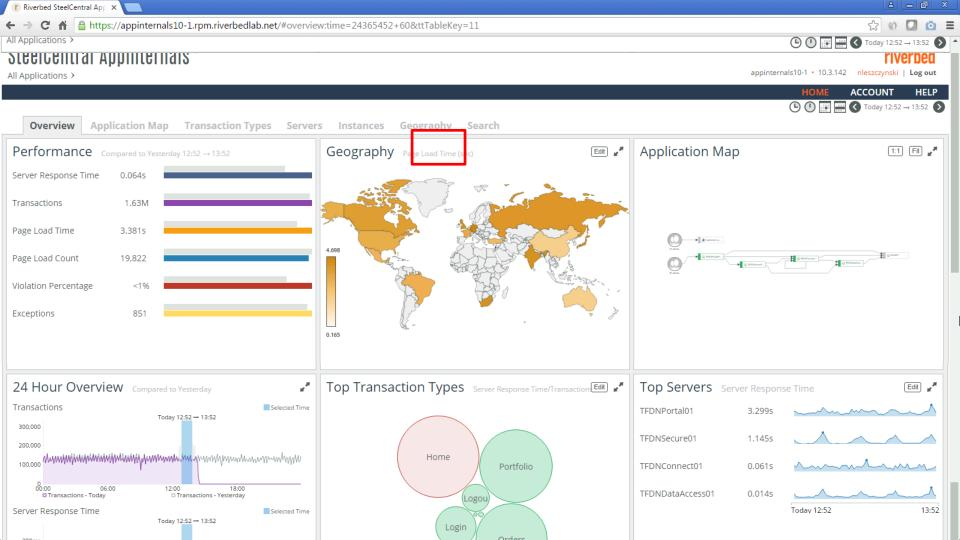


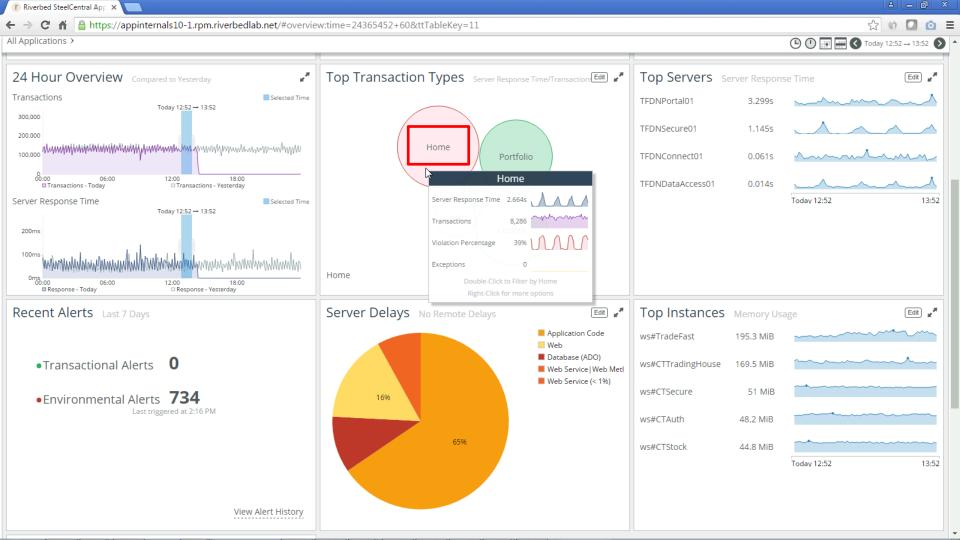
SteelCentral AppInternals

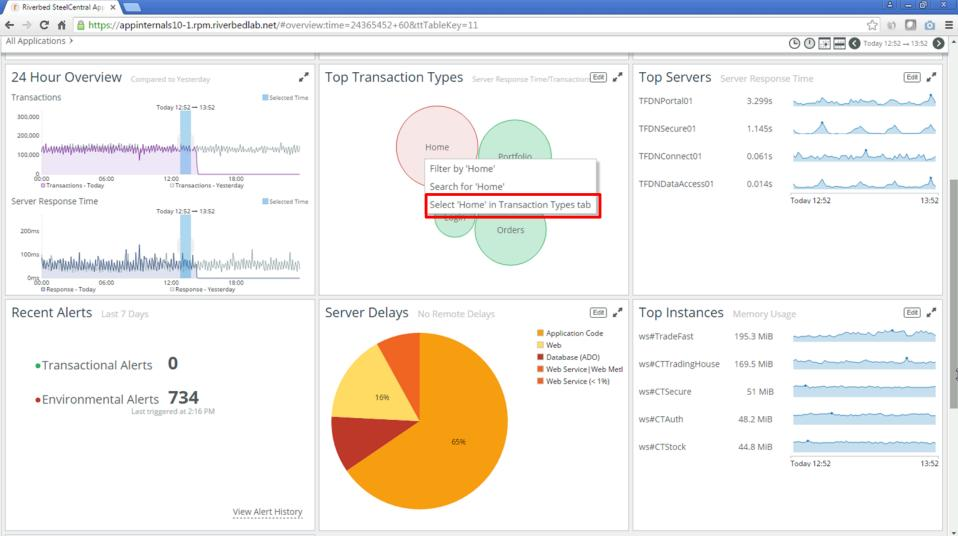
Quick Demo Deck (QDD)











/ (Rive	rbed	SteelC	entral App 🗙 🔽
+	\rightarrow	C	fi	https://appinternals10-1.rpm.riverbedlab.net/#transactions:time=24365452+60&ttTableKey=11

A - 0 X

☆ ♥ 🖸 🙆 ≡

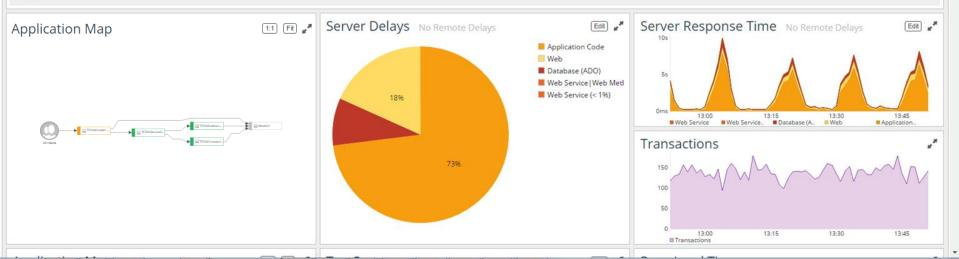
HOME ACCOUNT HELP

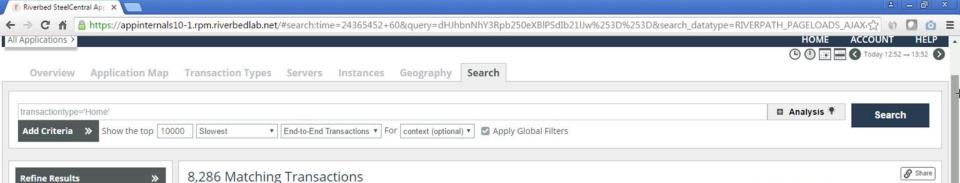
(b) (1) → 13:52 → 13:52 (b)

Overview Application Map	Transaction Types Se	rvers Instances Geogr	raphy Search			
Transaction type 🛊	Server Response Time 🛊	Transactions 🛊	Page Load Time 👙	Page Load Count \$	Violation Percentage \$	Exceptions \$
All 8 transaction types	0.064s	1,626,502	3.381s <mark>-</mark>	19,822	0.34%	851
(No Transaction Type)	0.003s	1,602,268	0.000s	0	0.00%	0
O Home	2.664s	8,286	2.907s 📕	8,252	39.14%	0
O Portfolio	11.088s	6,595	11.870s	3,252	31.16%	846
Orders	0.441s	6,346	0.572s	6,346	3.81%	0
O Login	0.017s	2,027	0.664s	1,002	0.00%	0
O Logout	0.002s	933	0.1215	928	0.00%	0
Stock Trade	0.371s	32	0.508s	32	3.13%	0
(Analysis	0.368s	15	0.647s	10	0.00%	5

1-9 of 9

All Applications >







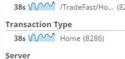




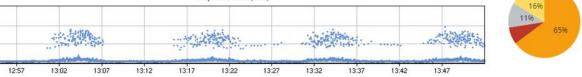
User IP

30s MM 10.173.177.148 (165) 34s 10.173.177.122 (148) 33s 10.173.177.132 (147) 34s 10.173.177.118 (143) 34s _____ 10.173.177.164 (141 36s MAN 10.173.177.134 (13) show more...





Response Time (sec.)



Search Results

40

20.

12:52

Matching Transactions

34s 10.173.177.164 (141) 36s 10.173.177.134 (139)		Response 🕯 Time	Completion Time	Transaction Type	Server	Page Tag 1	Instance	Exceptions	URL Path	Server Delays	Page Load Delays	User
show more	\leq	38.402	13:47:20	Home	TFDNPortal01.rpm.riverbedlab.net		ws#TradeFast	t	/TradeFast/Home.aspx			scott.montgomery
URL Path 38s ///TradeFast/Ho (8286)	8	36.07	13:03:20	Home	TFDNPortal01.rpm.riverbedlab.net		ws#TradeFas	t.	/TradeFast/Home.aspx			pratod.sadana
38s V V 71radeFast/Ho (8286)	3	35.811	13:34:10	Home	TFDNPortal01.rpm.riverbedlab.net		ws#TradeFas	t	/TradeFast/Home.aspx			joe.mcelroy
Transaction Type	3	35.567	13:21:12	Home	TFDNPortal01.rpm.riverbedlab.net		ws#TradeFast	D)	/TradeFast/Home.aspx			hideki.watanabe
38s 11 Home (8286)	3	34.914	13:04:28	Home	TFDNPortal01.rpm.riverbedlab.net		ws#TradeFas	t	/TradeFast/Home.aspx	(joe.mcelroy
Server	$\overline{\langle}$	34.886	13:04:46	Home	TFDNPortal01.rpm.riverbedlab.net		ws#TradeFas	ť.	/TradeFast/Home.aspx			brian.taylor
38s 1550 TFDNPortal01 (8286)	3	34.745	13:03:18	Home	TFDNPortal01.rpm.riverbedlab.net		ws#TradeFas		/TradeFast/Home.aspx			colin.lloyd
Region	3	34.671	13:05:16	Home	TFDNPortal01.rpm.riverbedlab.net		ws#TradeFas	t	/TradeFast/Home.aspx			hideki.watanabe

>

Edit

Summary of Server Delays

Application Code

Database (ADO)

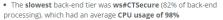
Other Categories (< 1%)</p>

Web

Remote

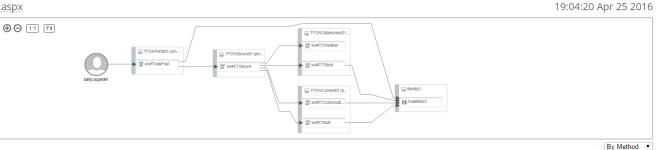
URL http://tradefastdn.rpm.riverbedlab.net/TradeFast/Home.aspx

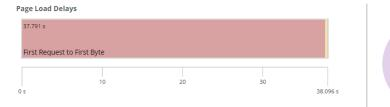


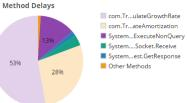


The slowest method was com.TradeFast.SecureService.
 StockRequestHandler.CalculateGrowthRate (53% of back-end processing)

• The slowest front-end component was Time to first byte (99%)







🗆 URLs

Inbound URLs

Duration \$	URL \$	Server 🍦	Instance 🔶
0.031s	/CTAuth/Service1.asmx	TFDNConnect01.rpm.riverbedlab.net	ws#CTAuth
0.016s	/CTAuth/Service1.asmx	TFDNConnect01.rpm.riverbedlab.net	ws#CTAuth
0.000s	/TradeFast/Home.aspx	TFDNPortal01.rpm.riverbedlab.net	ws#TradeFast
4.836s	/CTStock/Service1.asmx	TFDNDataAccess01.rpm.riverbedlab.net	ws#CTStock
0.015s	/CTWeather/Service1.asmx	TFDNDataAccess01.rpm.riverbedlab.net	ws#CTWeather
0.000s	/CTCommodityFutures/FuturesService.svc	TFDNConnect01.rpm.riverbedlab.net	ws#CTCommodityFutures
0.000s	/CTCommodityFutures/FuturesService.svc	TFDNConnect01.rpm.riverbedlab.net	ws#CTCommodityFutures
0.047s	/CTSecure/Service1.asmx	TFDNSecure01.rpm.riverbedlab.net	ws#CTSecure
35.771s	/CTSecure/Service1.asmx	TFDNSecure01.rpm.riverbedlab.net	ws#CTSecure

Outbound URLs

Top Calls

Group calls by method name

	Total Active Time 🛊	Number of Calls 🍦	Class 🛊	Method \$	Category 🛊
0	19.983s	28	com.TradeFast.SecureService.StockRequestHandler	CalculateGrowthRate	Application Code
9	10.530s	1	com.TradeFast.SecureService.BondRequestHandler	CalculateAmortization	Application Code
9	4.805s	4	System.Data.SqlClient.SqlCommand	ExecuteNonQuery	Database (ADO)
0	1.405s	16	System.Net.Sockets.Socket	Receive	Remote
0	0.701s	7	System.Net.HttpWebRequest	GetResponse	Web
0	0.280s	57	System.Web.Hosting.PipelineRuntime	ProcessRequestNotification	Web
0	0.047s	9	com.TradeFast.Utils.Helper	GetRunConfigurationOption	Application Code
0	0.031s	4	System.Data.SqlClient.SqlCommand	ExecuteReader	Database (ADO)
0	0.016s	5	com.TradeFast.Utils.Helper	GetServiceURL	Application Code
0	0.015s	6	Microsoft.Practices.EnterpriseLibrary.Common.Configuration.ObjectBuilder.ConfiguredObject Strategy	PreBuildUp	Application Code

Remote Calls

Active Time 🌲	Requesting Server 👙	Requesting Instance 👙	Requesting Port 🛊	Remote Address 👙	Bytes Sent 👙	Bytes Received 🛊
Table is empty						

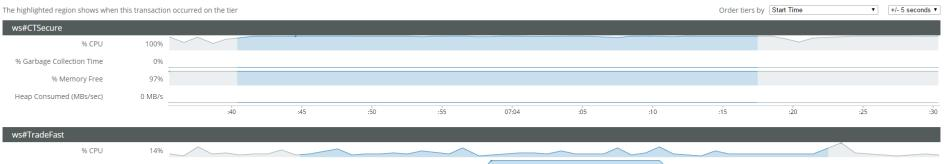
Call Tree

Call Tree Call Search

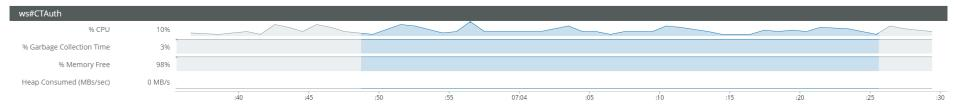
									Edit
Depth	Class	Method	Instance	Start Time	Active Time (s)	0s 45.4s	Exception	Parameter	
8	com.TradeFast.UgsSecureService	get_StockServiceURL	ws#CTSecure	19:03:51.069	0		-	-	
8	∎ com.TradeFast.Service.Service1	GetStockDetails	ws#CTSecure	19:03:51.069	0		-	-	
8	□ com.TradeFast.SkRequestHandler	GetAnalystRecommendatiion	ws#CTSecure	19:03:56.217	0		-	-	
9	com.TradeFast.UgsSecureService	get_lsExecuteRecursion	ws#CTSecure	19:03:56.217	0		-	-	
9	com.TradeFast.SkRequestHandler	CalculateGrowthRate	ws#CTSecure	19:03:56.217	0.062		-	-	
9	com.TradeFast.SkRequestHandler	CalculateGrowthRate	ws#CTSecure	19:03:56.279	0.406		-	-	
9	com.TradeFast.SkRequestHandler	CalculateGrowthRate	ws#CTSecure	19:03:56.685	0.436		-	-	
9	com.TradeFast.SkRequestHandler	CalculateGrowthRate	ws#CTSecure	19:03:57.121	0.702		-	-	
9	com.TradeFast.SkRequestHandler	CalculateGrowthRate	ws#CTSecure	19:03:57.823	0.406		-	-	
9	com.TradeFast.SkRequestHandler	CalculateGrowthRate	ws#CTSecure	19:03:58.229	0.406		-	-	
9	com.TradeFast.SkRequestHandler	CalculateGrowthRate	ws#CTSecure	19:03:58.635	0.218		-	-	
9	com.TradeFast.SkRequestHandler	CalculateGrowthRate	ws#CTSecure	19:03:58.853	0.593		-	-	
9	com.TradeFast.SkRequestHandler	CalculateGrowthRate	ws#CTSecure	19:03:59.446	0.405		-	-	

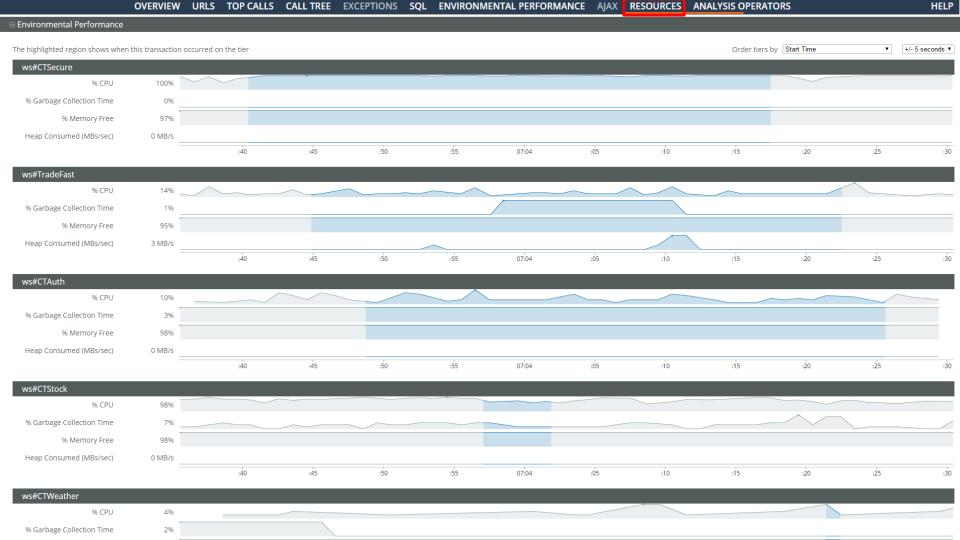
		Group calls by statement
Total Duration 👙	Number of Calls 🛊	SQL \$
4.805s	1	SELECT Q1.Symbol.Q1.Low,Q1.[Open].Q1.Volume.Q1.Price.Q1.High,Q1.CompanyName.Q1.Change FROM QuoteReporting Q1 CROSS JOIN QuoteReporting Q2 ;SELECT Q1.Symbol,Q1.Low,Q1. [Open],Q1.Volume.Q1.Price,Q1.High,Q1.CompanyName.Q1.Change FROM QuoteReporting Q1 CROSS JOIN QuoteReporting Q2 ;
0.031s	1	SELECT Symbol,Low,[Open].Volume,Price,High,CompanyName,Change, SecurityClassification FROM StockExchangeHongKong WHERE Symbol;
0.000s	1	SELECT cf.commodityID, cf.commodityName, cf.units, cf.price, cf.changePercentage, cf.contractDate, cf.commodityFuturesTypeID,cft.futuresTypeName FROM commodityFutures of INNER JOIN commodityFuturesType cft ON cft.FuturesTypeID = cf.commodityFuturesTypeID
0.000s	2	GetAuthToken
0.000s	1	UPDATE trader SET stockwatchlist='SEMAX,0147', stockExchangeName='Hongkong Stock Exchange' WHERE userid='sanju.sujanani'

Environmental Performance









	OVERVIEW URLS TOP CALLS CALL	TREE	EXCEPTIONS SQL	ENVIRONMENT	AL PERFORMANCE	e Ajax	RESOURCES	ANALYSIS OPERATORS	HELP
∃ Resoເ	urces								
Filter b	oy URL All O Documents O S 	Style O	Scripts O XHR O Imag	ges 🔿 Media 🔿	Fonts 🔿 Other				Show server-to-server
	URL ≑	Status	Content Type 🛊	Size 🌲	Duration 🛊	0s	10	20	38.004s
r Sp	tradefastdn.rpm.riverbedlab.net/TradeFast/Home.aspx	200	text/html	28.5 KiB	38.004s				
Ŕ	tfdnsecure01.rpm.riverbedlab.net/CTSecure/Service1.asmx[method	200	text/xml	4.2 KiB	37.237s				
Ŕ	tfdnconnect 01.rpm.river bedlab.net/CTAuth/Service1.asmx[method:	200	text/xml	800 B	0.053s				
Ŕ	tfdndataaccess 01.rpm.riverbedlab.net/CTStock/Service1.asmx[metherbox]	200	text/xml	1.5 KiB	3.975s				
Ŕ	tfdndataaccess 01.rpm.riverbedlab.net/CTWeather/Service1.asmx [mcm] and	200	text/xml	890 B	0.256s				
Ŕ	tfdnsecure01.rpm.riverbedlab.net/CTSecure/Service1.asmx[method	200	text/xml	6.7 KiB	0.747s				
Ś	tfdnconnect 01.rpm.river bedlab.net/CTAuth/Service 1.asmx[method:	200	text/xml	800 B	0.032s				
Ŕ	tfdnconnect 01.rpm.river bedlab.net/CTCommodityFutures/FuturesS	200	text/xml	6.9 KiB	0.010s				

Analysis Operators

View additional performance metrics for related transactions

View overview report for

all runtime instances in this transaction all servers in this transaction

Interactively examine performance for

all transactions on these instances all transactions on these servers

View response time and transaction rate over time for

the entry point instance the entry point URL the entry point URL path

Summarize instances from this transaction

for all transactions on these instances for all urlpaths from this transaction on these instances

View normal operating range for all transactions on these instances for response time

	OVERVIEW URLS TOP CALLS CA	LL TREE	EXCEPTIONS	SQL	ENVIRONMENTA	L PERFORMANCE	AJAX	RESOURCES	ANALYSIS OPERATORS	HELP
r S	tfdnsecure01.rpm.riverbedlab.net/CTSecure/Service1.asmx[metho	od 200	text/xml		6.7 KiB	0.747s				
Ŕ	tfdnconnect01.rpm.riverbedlab.net/CTAuth/Service1.asmx[metho	d: 200	text/xml		800 B	0.032s				
Ŕ	tfdnconnect01.rpm.riverbedlab.net/CTCommodityFutures/Futures	sS 200	text/xml		6.9 KiB	0.010s				

Analysis Operators

View additional performance metrics for related transactions

View overview report for

all runtime instances in this transaction all servers in this transaction

Interactively examine performance for

all transactions on these instances all transactions on these servers

View response time and transaction rate over time for

the entry point instance the entry point URL the entry point URL path

Summarize instances from this transaction

for all transactions on these instances for all urlpaths from this transaction on these instances

View normal operating range for all transactions on these instances

for response time for transaction rate

View normal operating range on these servers

for response time for transaction rate

For the 1,000 clowest transactions on these instances (computationally intensive), view

processing time delays for these instances

For the slowest method in this transaction (com.TradeFast.SecureService.BondRequestHandler.CalculateAmortization), view

total active time over time average response time over time

nttps://appinter	rnals10-1.rpm.ri	iverbedlab.net/#s	earch:time=2436	5477+60&id=1	13357009993&	_rb_use_cache=true&apply_globals=false&context_name=context%2520(optional)&
Il Applications >						
						🕒 🕛 📰 🔜 🔇 Today 13:17 → 1
Overview	Application	Man Transac	tion Types C	onvora last	tancas Car	
Overview	Application	map Transac	tion Types S	ervers ins	cances Geo	graphy Search
transactiontype	= 'home' I calls					🛛 Analysis 🌴 Search
						Starth
Add Criteria	» Show the to	p 10000 Slowe	st 🔻 Tra	ansaction Segmen	ts • For con	text (optional) Apply Global Filters
Calls						Top 10,000 Slowest Matching Transactions:
cano						
Performance deta	ails of sqlfamily (i	if applicable) and m	nethod calls for the	slowest 10,000	transactions, sh	
class.methods.						
Search: (transactionty	vne = 'home') calls	ß				
Jearen. (a ansacaony	pe - nome / [cons	· •				
Matching Transacti	ion Count: 10,0					
-		(i)			
Transaction Duration	on (avg): 4.	.26 🔳)			
Transaction Duratio	on (avg): 4.	.26 ■ .17 ■)			
Transaction Duratio	on (avg): 4.	.26 ■ .17 ■)			
Transaction Duratio	on (avg): 4.	.26 ■ .17 ■)			
Transaction Duratio	on (avg): 4.	26 ∎ .17 .81)			
Transaction Duration Transaction Duration Transaction Duration Total Processing	on (avg): 4. on (max): 39. on (total): 42,629.	26 •	Total Duration	Duration/call	Maximum	Method or SOL Family ①
Transaction Duration Transaction Duration Transaction Duration	on (avg): 4. on (max): 39. on (total): 42,629.	26 ∎ .17 .81		Duration/call	Maximum Duration 🛈	Method or SQL Family ①
Transaction Duration Transaction Duration Transaction Duration Total Processing	on (avg): 4. on (max): 39. on (total): 42,629.	26 17 81 Maximum Processing Time	Total Duration			Method or SQL Family ① System.Net.Socket.Socket.Receive
Transaction Duratie Transaction Duratie Transaction Duratie Total Processing Time ①	on (avg): 4. on (max): 39. on (total): 42,629. Processing Time/call ①	26 17 81 Maximum Processing Time (i)	Total Duration	(i)	Duration 🛈	
Transaction Duratie Transaction Duratie Transaction Duratie Total Processing Time ① 14,632.69 (34%)	on (avg): 4. on (max): 39. on (total): 42,629. Processing Time/call ① 1.03	26 17 81 Maximum Processing Time (i) 38.34	Total Duration (i) 14,632.69 (34%)	(i) 1.03	Duration (i) 38.34	System.Net.Socket.Socket.Receive
Transaction Duration Transaction Duration Transaction Duration Total Processing Time ① 14,632.69 (34%) 7,888.70 (19%)	on (avg): 4. on (max): 39. on (total): 42,629. Processing Time/call ① 1.03 0.21	26 •	Total Duration (i) 14,632.69 (34%) 7,888.70 (19%)	(i) 1.03 0.21	Duration (i) 38.34 2.46	System.Net.Sockets.Socket.Receive com.TradeFast.SecureService.StockRequestHandler.CalculateGrowthRate
Transaction Duration Transaction Duration Transaction Duration Total Processing Time ① 14,632.69 (34%) 7,888.70 (19%) 7,363.41 (17%)	on (avg): 4. on (max): 39. on (total): 42,629. Processing Time/call () 1.03 0.21 0.52	26 Maximum Processing Time (J) 38.34 2.46 36.85	Total Duration (14,632.69 (34%) 7,888.70 (19%) 7,363.41 (17%)	 1.03 0.21 0.52 	Duration ④ 38.34 2.46 36.85	System.Net.Sockets.Socket.Receive com.TradeFast.SecureService.StockRequestHandler.CalculateGrowthRate System.Net.Sockets.Socket.Receive (10.173.175.104)
Transaction Duration Transaction Duration Transaction Duration Total Processing Time ① 14,632.69 (34%) 7,888.70 (19%) 7,363.41 (17%) 6,283.17 (15%)	on (avg): 4. on (max): 39. on (total): 42,629. Processing Time/call () 1.03 0.21 0.52 1.89	26 Maximum Processing Time (3) 38.34 2.46 36.85 12.51	Total Duration 14,632.69 (34%) 7,888.70 (19%) 7,363.41 (17%) 6,291.45 (15%)	(i) 1.03 0.21 0.52 1.89	Duration () 38.34 2.46 36.85 12.51	System.Net.Sockets.Socket.Receive com.TradeFast.SecureService.StockRequestHandler.CalculateGrowthRate System.Net.Sockets.Socket.Receive (10.173.175.104) com.TradeFast.SecureService.BondRequestHandler.CalculateAmortization
Transaction Duration Transaction Duration Transaction Duration Total Processing Time ① 14,632.69 (34%) 7,888.70 (19%) 7,363.41 (17%) 6,283.17 (15%) 1,813.28 (4%)	on (avg): 4. on (max): 39. on (total): 42,629. Processing Time/call ① 1.03 0.21 0.52 1.89 0.17	26 Maximum Processing Time (3) 38.34 2.46 36.85 12.51 8.77	Total Duration 3 14,632.69 (34%) 7,888.70 (19%) 7,363.41 (17%) 6,291.45 (15%) 1,813.28 (4%)	(i) 1.03 0.21 0.52 1.89 0.17	Duration () 38.34 2.46 36.85 12.51 8.77	System.Net.Sockets.Socket.Receive com.TradeFast.SecureService.StockRequestHandler.CalculateGrowthRate System.Net.Sockets.Socket.Receive (10.173.175.104) com.TradeFast.SecureService.BondRequestHandler.CalculateAmortization System.Net.Sockets.Socket.Receive (10.173.175.105)
Transaction Duration Transaction Duration Transaction Duration Transaction Duration Total Processing Time ① 14,632.69 (34%) 7,888.70 (19%) 7,888.70 (19%) 7,363.41 (17%) 6,283.17 (15%) 1,813.28 (4%) 1,729.27 (4%)	on (avg): 4. on (max): 39. on (total): 42,629. Processing Time/call ① 1.03 0.21 0.52 1.89 0.17 0.31	26 Maximum Processing Time 38.34 2.46 36.85 12.51 8.77 9.11	Total Duration (i) 14,632.69 (34%) 7,888.70 (19%) 7,363.41 (17%) 6,291.45 (15%) 1,813.28 (4%) 1,729.27 (4%)	1.03 0.21 0.52 1.89 0.17 0.31	Duration (1) 38.34 2.46 36.85 12.51 8.77 9.11	System.Net.Sockets.Socket.Receive com.TradeFast.SecureService.StockRequestHandler.CalculateGrowthRate System.Net.Sockets.Socket.Receive (10.173.175.104) com.TradeFast.SecureService.BondRequestHandler.CalculateAmortization System.Net.Sockets.Socket.Receive (10.173.175.105) System.Data.SqlClient.SqlCommand.ExecuteNonQuery
Transaction Duration Transaction Duration Transaction Duration Transaction Duration Total Processing Time ① 14,632.69 (34%) 7,888.70 (19%) 7,863.41 (17%) 6,283.17 (15%) 1,813.28 (4%) 1,729.27 (4%) 1,683.89 (4%)	on (avg): 4. on (max): 39. on (total): 42,629. Processing Time/call ① 1.03 0.21 0.52 1.89 0.17 0.31 0.08	26 Maximum Processing Time (i) 38.34 2.46 36.85 12.51 8.77 9.11 0.86	Total Duration (i) 14,632.69 (34%) 7,888.70 (19%) 7,363.41 (17%) 6,291.45 (15%) 1,813.28 (4%) 1,729.27 (4%) 25,674.19 (60%)	 1.03 0.21 0.52 1.89 0.17 0.31 1.19 	Duration (1) 38.34 2.46 36.85 12.51 8.77 9.11 38.45	System.Net.Sockets.Socket.Receive com.TradeFast.SecureService.StockRequestHandler.CalculateGrowthRate System.Net.Sockets.Socket.Receive (10.173.175.104) com.TradeFast.SecureService.BondRequestHandler.CalculateAmortization System.Net.Sockets.Socket.Receive (10.173.175.105) System.Data.SqlClient.SqlCommand.ExecuteNonQuery System.Net.HttpWebRequest.GetResponse
Transaction Duration Transaction Duration Transaction Duration Transaction Duration Total Processing Time ① 14,632.69 (34%) 7,888.70 (19%) 7,363.41 (17%) 6,283.17 (15%) 1,813.28 (4%) 1,729.27 (4%) 1,683.89 (4%) 849.12 (2%)	on (avg): 4. on (max): 39. on (total): 42,629. Processing Time/call ① 1.03 0.21 0.52 1.89 0.17 0.31 0.08 0.01	26 Maximum Processing Time (i) 38.34 2.46 36.85 12.51 8.77 9.11 0.86 2.46	Total Duration (i) 14,632.69 (34%) 7,888.70 (19%) 7,363.41 (17%) 6,291.45 (15%) 1,813.28 (4%) 1,729.27 (4%) 25,674.19 (60%) 84,620.33 (199%)	1.03 0.21 0.52 1.89 0.17 0.31 1.19 1.07	Duration ① 38.34 2.46 36.85 12.51 8.77 9.11 38.45 39.17	System.Net.Sockets.Socket.Receive com.TradeFast.SecureService.StockRequestHandler.CalculateGrowthRate System.Net.Sockets.Socket.Receive (10.173.175.104) com.TradeFast.SecureService.BondRequestHandler.CalculateAmortization System.Net.Sockets.Socket.Receive (10.173.175.105) System.Data.SqlClient.SqlCommand.ExecuteNonQuery System.Net.HttpWebRequest.GetResponse System.Web.Hosting.PipelineRuntime.ProcessRequestNotification
Transaction Duration Transaction Duration Transaction Duration Transaction Duration Total Processing Time ① 14,632.69 (34%) 7,888.70 (19%) 7,863.41 (17%) 6,283.17 (15%) 1,813.28 (4%) 1,729.27 (4%) 1,683.89 (4%) 849.12 (2%) 179.59 (0%)	on (avg): 4. on (max): 39. on (total): 42,629. Processing Time/call ① 1.03 0.21 0.52 1.89 0.17 0.31 0.08 0.01 0.02	26 17 81 Maximum Processing Time 38.34 2.46 38.85 12.51 8.77 9.11 0.86 2.46 1.29	Total Duration 3 14,632.69 (34%) 7,888.70 (19%) 7,363.41 (17%) 6,291.45 (15%) 1,813.28 (4%) 1,729.27 (4%) 25,674.19 (60%) 84,620.33 (199%) 179.59 (0%)	1.03 0.21 0.52 1.89 0.17 0.31 1.19 1.07 0.02	Duration ④ 38.34 2.46 36.85 12.51 8.77 9.11 38.45 39.17 1.29	System.Net.Sockets.Socket.Receive com.TradeFast.SecureService.StockRequestHandler.CalculateGrowthRate System.Net.Sockets.Socket.Receive (10.173.175.104) com.TradeFast.SecureService.BondRequestHandler.CalculateAmortization System.Net.Sockets.Socket.Receive (10.173.175.105) System.Data.SqlClient.SqlCommand.ExecuteNonQuery System.Net.HttpWebRequest.GetResponse System.Web.Hosting.PipelineRuntime.ProcessRequestNotification System.Net.Sockets.Socket.Receive (10.173.175.103)
Transaction Duration Transaction Duration Transaction Duration Transaction Duration Total Processing Time ① 14,632.69 (34%) 7,888.70 (19%) 7,888.70 (19%) 6,283.17 (15%) 1,813.28 (4%) 1,729.27 (4%) 1,683.89 (4%) 849.12 (2%) 179.59 (0%) 56.34 (0%)	on (avg): 4. on (max): 39. on (total): 42,629. Processing Time/call ① 1.03 0.21 0.52 1.89 0.17 0.31 0.08 0.01 0.02 0.01	26 17 81 Maximum Processing Time 38.34 2.46 36.85 12.51 38.34 2.46 36.85 12.51 8.77 9.11 0.86 2.46 1.29 1.89	Total Duration ① 14,632,69 (34%) 7,888.70 (19%) 7,363.41 (17%) 6,291.45 (15%) 1,813.28 (4%) 1,729.27 (4%) 25,674.19 (60%) 84,620.33 (199%) 179.59 (0%) 56.34 (0%)	1.03 0.21 0.52 1.89 0.17 0.31 1.19 1.07 0.02 0.01	Duration ① 38.34 2.46 36.85 12.51 8.77 9.11 38.45 39.17 1.29 1.89	System.Net.Sockets.Socket.Receive com.TradeFast.SecureService.StockRequestHandler.CalculateGrowthRate System.Net.Sockets.Socket.Receive (10.173.175.104) com.TradeFast.SecureService.BondRequestHandler.CalculateAmortization System.Net.Sockets.Socket.Receive (10.173.175.105) System.Data.SqlClient.SqlCommand.ExecuteNonQuery System.Net.HttpWebRequest.GetResponse System.Web.Hosting.PipelineRuntime.ProcessRequestNotification System.Net.Sockets.Socket.Receive (10.173.175.103) com.TradeFast.Utils.Helper.GetRunConfigurationOption





